# 2021-2022 Membership Report

#### 25,994 members in 272 chapters

Total Membership includes the number of members in the affiliation system that have paid. 33 members are in the affiliation system as submitted, but not paid. These members are denoted as "Pending". There are 7,007 unsubmitted members in the affiliation system. National FCCLA's Membership total is 197,882 as of 6/1/2021.

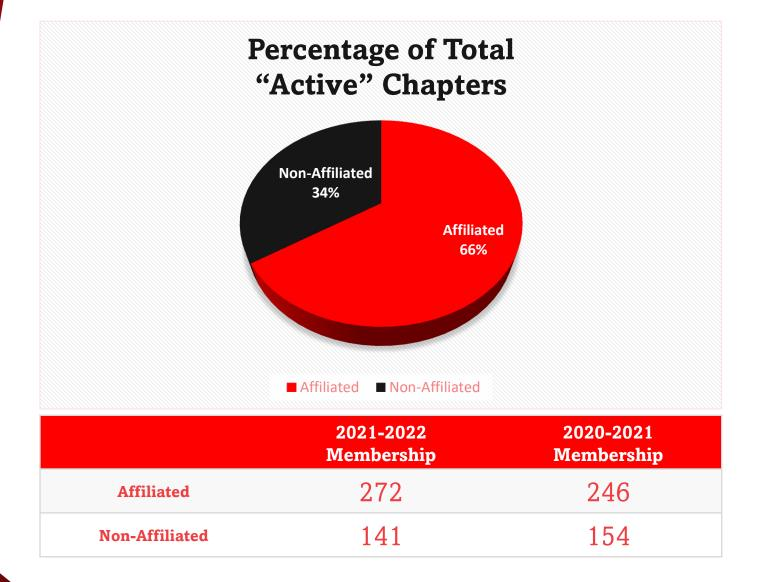


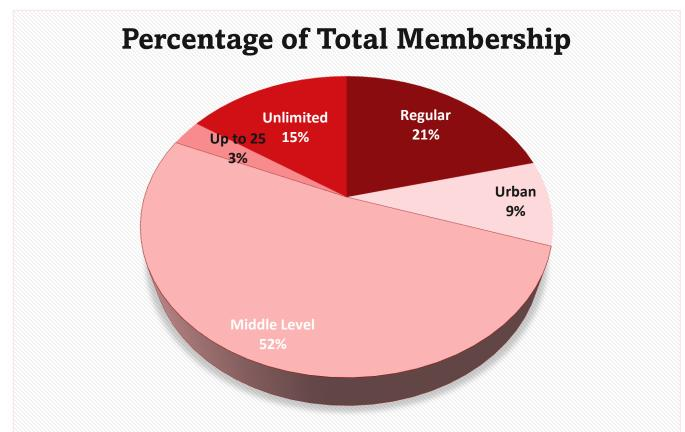
# GEORGIA STATE ASSOCIATION

#### **Table of Contents**

Affiliated vs. Non-Affiliated Chapters Affiliation Type by Membership Total Affiliation Type by Chapter Number School Type Middle School Information Grade Breakdown Gender Breakdown Demographics Breakdown Membership Numbers by Region History of Total Membership over the past 10 years History of Total Chapters over the past 10 years

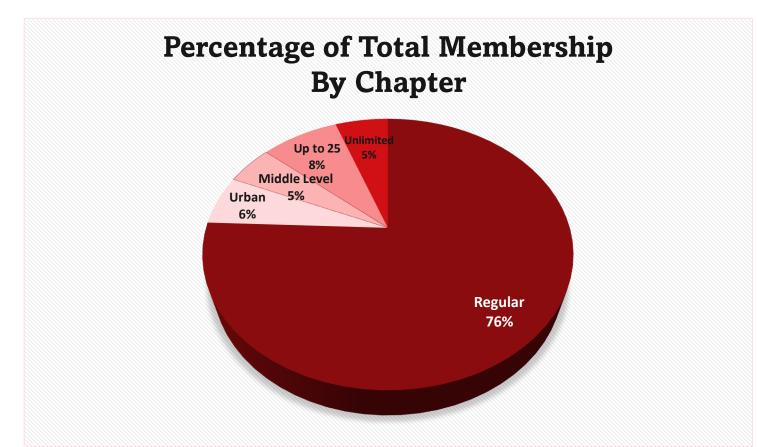
Affiliated vs. Non-Affiliated Chapters





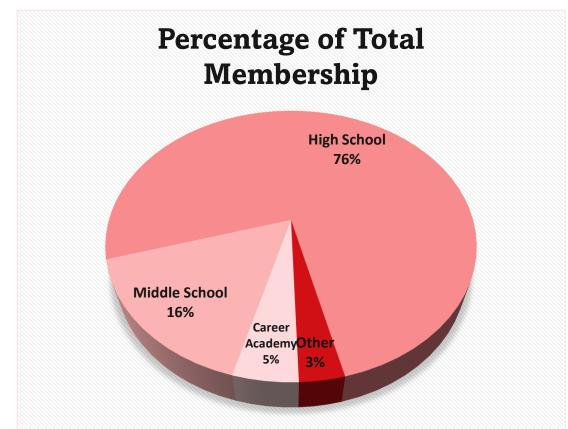
	2021-2022 Membership	2020-2021 Membership
Regular	5,466	4,104
Urban	2,371	4,553
Middle Level	13,391	11,146
Up to 25	748	N/A
Unlimited	4,021	2,946

#### Affiliation Type by Membership Total



	Number of Chapters	Total Membership
Regular	205	5,466
Urban	16	2,371
Middle Level	13	13,391
Up to 25	22	748
Unlimited	15	4,021

#### Affiliation Type by Number of Chapters



	2021-2022 Membership	2020-2021 Membership
Career Academy	13	10
Middle School	44	39
High School	206	187
Other	9	N/A

# School Type

There are 14,386 middle school members from 44 chapters.

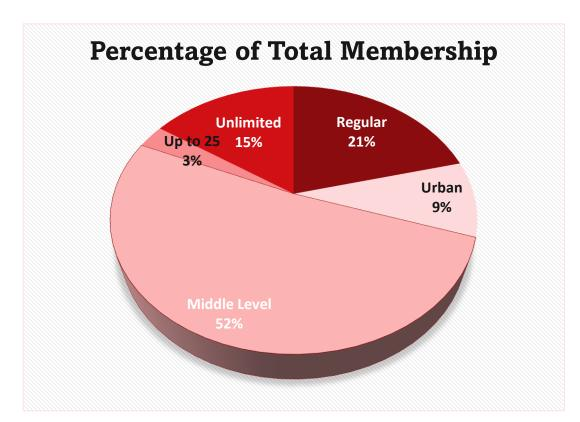
There are 13,391 middle school members from 13 chapters, who affiliate as a 100% Middle Level Affiliation.

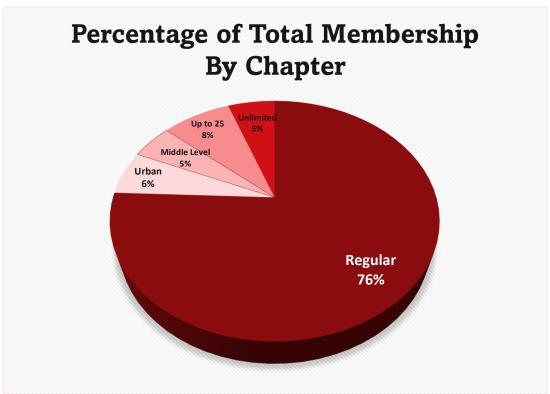
Leaving 995 middle school members from 31 chapters, who affiliate as Regular Affiliation.

28 Middle School Chapters came to State Leadership Conference with a total of 227 members attendees. Making up 15% of the total audience.

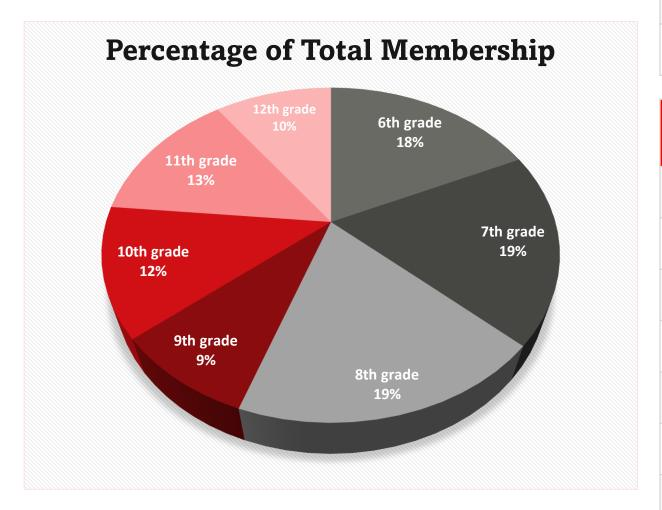
#### Middle School Chapters

Though Regular Affiliation Membership makes up only 21% of the total Membership for Georgia FCCLA, it accounts for 76% of the type of Affiliation for chapters across our state.





#### Grade Breakdown



	2021-2022 Membership	2020-2021 Membership
Middle School	14,415	13,242
High School	11,596	9,445

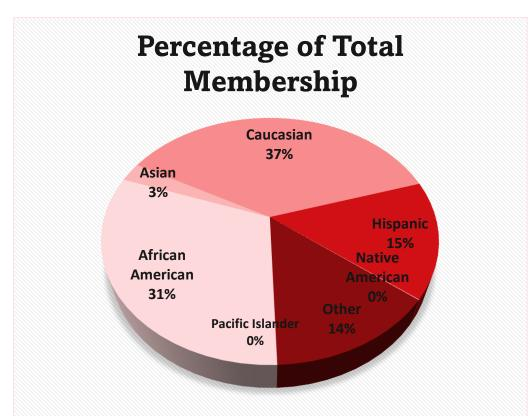
	2021-2022 Membership	2020-2021 Membership
6 <sup>th</sup> grade	4,709	3,405
7 <sup>th</sup> grade	4,829	4,946
8 <sup>th</sup> grade	4,877	4,891
9 <sup>th</sup> grade	2,236	1,896
10 <sup>th</sup> grade	3,252	2,834
11 <sup>th</sup> grade	3,519	2,504
12 <sup>th</sup> grade	2,589	2,211

# Percentage of Total Membership Male 39% **Female** 61% ■ Female ■ Male ■ Non-binary

	2021-2022 Membership	2020-2021 Membership
Females	15,961	14,375
Males	10,042	8,306
Non-binary	37	N/A

## Gender Breakdown

### Demographics Breakdown



	2021-2022 Membership	2020-2021 Membership
African American	8,076	7,205
Asian	654	465
Caucasian	9,696	7,318
Hispanic	3,971	2,474
Native American	18	23
Other	3,619	5,205
Pacific Islander	6	N/A

## Membership Numbers by Region

	Total Chapters	Total Members	Middle Level Affiliation	Unlimited Affiliation	Urban Affiliation	Total w/o Mass Affiliation
Region 1	25	785	0	0	0	785
Region 2	44	3,468	1 (1,365)	6 (1,024)	0	1,079
Region 3	16	1,779	1 (1,238)	1 (244)	0	297
Region 4	26	1620	1 (1,001)	1 (49)	0	570
Region 5	30	3142	0	2 (458)	16 (2,371)	313
Region 6	28	681	0	0	0	681
Region 7	33	4,846	7 (4,146)	0	0	680
Region 8	30	8,386	4 (5,644)	3 (2,050)	0	692
Region 9	40	1,293	0	2 (196)	0	1,097

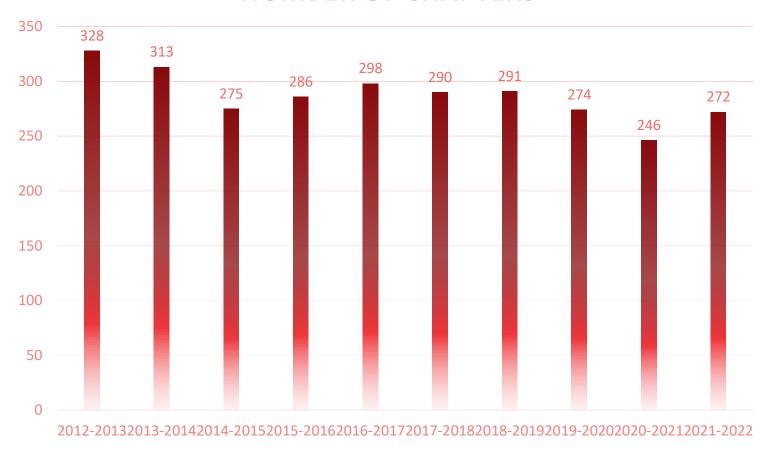


Year	Membership Total
2012-2013	36,035
2013-2014	33,365
2014-2015	16,316*
2015-2016	18,004
2016-2017	22,463
2017-2018	21,132
2018-2019	26,741
2019-2020	28,891
2020-2021	22,658
2021-2022	25,994

History of Total Membership

Over the past 10 years

#### **NUMBER OF CHAPTERS**



Year	Qty of Chapters
2012-2013	328
2013-2014	313
2014-2015	275
2015-2016	286
2016-2017	298
2017-2018	290
2018-2019	291
2019-2020	274
2020-2021	246
2021-2022	272

History of Total Chapters

Over the past 10 years